

generated January 2025

# Isle of Man

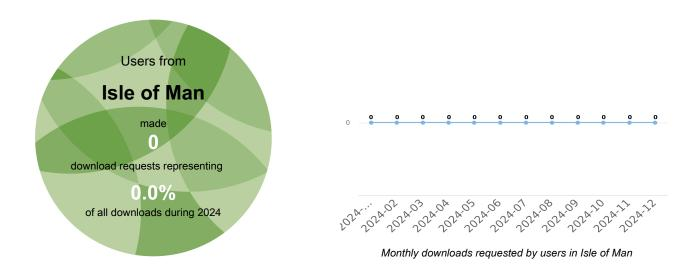
This report provides a series of summary charts, statistics and other details about the mobilization and use of open-access species data through the GBIF network, relating to users and participating institutions in Isle of Man. These metrics show status at the time of report generation, unless otherwise noted. Taken together, the elements of this report can help guide and measure progress toward the information needs for biodiversity research, as well as for national commitments on biodiversity and sustainable development.



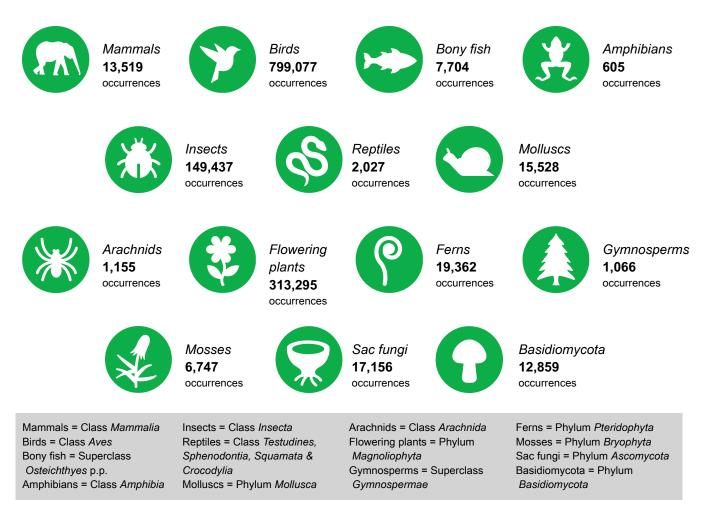
Y

### Access and usage

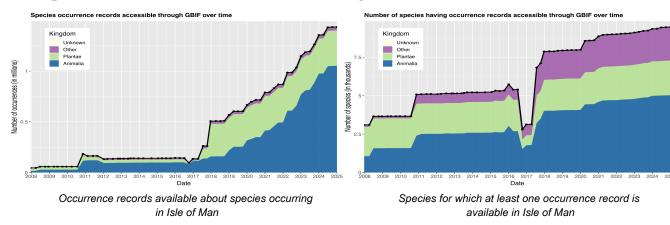
Data downloads on GBIF.org from users in Isle of Man



### Total data available for selected taxonomic groups in Isle of Man



#### Change over time in records about biodiversity in Isle of Man



# WHY MIGHT THE AMOUNT OF MOBILIZED DATA DECREASE?

Datasets are sometimes removed by publishers, but more often decreases in the number of records are due to the removal of duplicate records and datasets.

**SPECIES COUNTS** represent the number of binomial scientific names for which GBIF has received data records, organized as far as possible using synonyms recorded in key databases like the Catalogue of Life

## Newest publishers from Isle of Man

No data available

Occurrence records downloaded from GBIF.org, published by institutions in Isle of Man





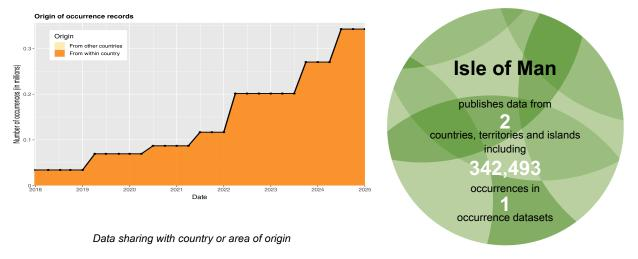
Number of occurrence records downloaded via GBIF.org published by institutions in Isle of Man

See all publishers from this country or area gbif.org/publisher/search?country=IM

K

#### Data mobilization

### Data sharing with country or area of origin by national institutions in Isle of Man



The chart above shows the number of records shared over time by publishers within Isle of Man, with separate colours for records about species occurring within undefined and those occurring elsewhere.

# Top data contributors about biodiversity in Isle of Man

Rank	Country or area	No. of occurrences
1	United Kingdom	1,075,184
2	Isle of Man	342,488
3	United States of America	8,145
4	Belgium	6,032
5	France	944
6	Netherlands	777
7	Canada	250
8	Sweden	213
9	Colombia	107
10	South Africa	80

# Top datasets contributing data about Isle of Man

Calf of Man (Isle of Man) Bird Observatory Daily Logs, 1959-2004. *438,338 occurrences in Isle of Man.* (Last updated 21 Nov 2024)

EOD – eBird Observation Dataset. *342,494 occurrences in Isle of Man.* (Last updated 27 Sep 2024)

Isle of Man historical wildlife records 1995 to 1999. 130,114 occurrences in Isle of Man. (Last updated 21 Nov 2024)

Isle of Man wildlife records from 01/01/2000 to 13/02/2017. 119,364 occurrences in Isle of Man. (Last updated 21 Nov 2024)

Isle of Man historical wildlife records 1990 to 1994. 106,511 occurrences in Isle of Man. (Last updated 21 Nov 2024)

Table 1. Ranking of countries or areas contributing data about Isle of Man

See all contributing countries and areas or datasets: gbif.org/country/IM/about