

Activity report


generated January 2025

Saint Martin (French part)

This report provides a series of summary charts, statistics and other details about the mobilization and use of open-access species data through the GBIF network, relating to users and participating institutions in Saint Martin (French part). These metrics show status at the time of report generation, unless otherwise noted. Taken together, the elements of this report can help guide and measure progress toward the information needs for biodiversity research, as well as for national commitments on biodiversity and sustainable development.



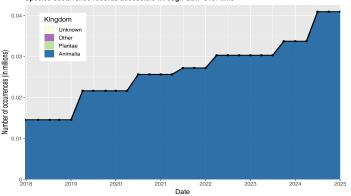
Data availability in Saint Martin (French part)



Data mobilization







Number of records published by institutions in Saint Martin (French part), categorized by kingdom



0

Access and usage

Data downloads on GBIF.org from users in Saint Martin (French part)



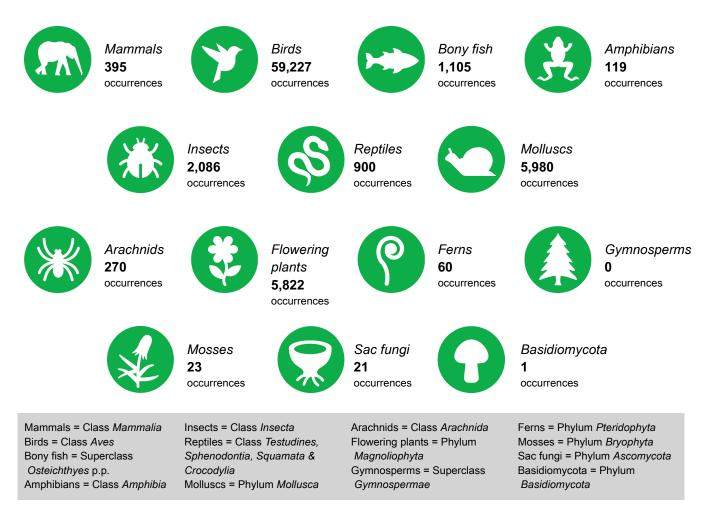


Monthly downloads requested by users in Saint Martin (French part)

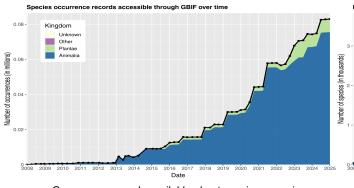


Data availability

Total data available for selected taxonomic groups in Saint Martin (French part)



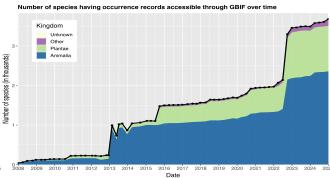
Change over time in records about biodiversity in Saint Martin (French part)



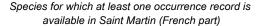
Occurrence records available about species occurring in Saint Martin (French part)

WHY MIGHT THE AMOUNT OF MOBILIZED DATA DECREASE?

Datasets are sometimes removed by publishers, but more often decreases in the number of records are due to the removal of duplicate records and datasets.



3 | 5



SPECIES COUNTS represent the number of binomial scientific names for which GBIF has received data records, organized as far as possible using synonyms recorded in key databases like the Catalogue of Life



Newest publishers from Saint Martin (French part)

No data available

Occurrence records downloaded from GBIF.org, published by institutions in Saint Martin (French part)





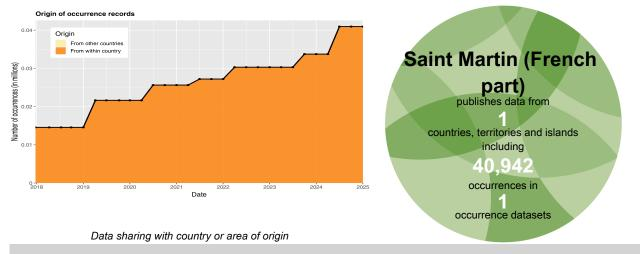
Number of occurrence records downloaded via GBIF.org published by institutions in Saint Martin (French part)

See all publishers from this country or area gbif.org/publisher/search?country=MF



Data mobilization

Data sharing with country or area of origin by national institutions in Saint Martin (French part)



The chart above shows the number of records shared over time by publishers within Saint Martin (French part), with separate colours for records about species occurring within undefined and those occurring elsewhere.

Top data contributors about biodiversity in Saint Martin (French part)

Rank	Country or area	No. of occurrences
1	Saint Martin (French part)	40,942
2	United States of America	18,320
3	France	14,677
4	Netherlands	7,742
5	Sweden	140
6	International organization or unknown country	139
7	United Kingdom	104
8	Canada	43
9	Russian Federation	28
10	Colombia	20

Table 1. Ranking of countries or areas contributing data about Saint Martin (French part)

Top datasets contributing data about Saint Martin (French part)

5|5

EOD – eBird Observation Dataset. *40,942 occurrences in Saint Martin (French part).* (Last updated 27 Sep 2024)

University of Liverpool seabird tracking in Anguilla 2012-2015. *11,463 occurrences in Saint Martin (French part)*. (Last updated 24 Apr 2021)

Observation.org, Nature data from around the World. 5,925 occurrences in Saint Martin (French part). (Last updated 3 Jan 2025)

UF Invertebrate Zoology. 2,962 occurrences in Saint Martin (French part). (Last updated 6 Jan 2025)

Référentiel taxonomique national (TAXREF)-Inventaire des Collectivités d'outre-mer et de la métropole issu des données biogéographiques de TAXREF. 2,729 occurrences in Saint Martin (French part). (Last updated 20 Mar 2024)

See all contributing countries and areas or datasets: gbif.org/country/MF/about