

Activity report




generated January 2025

Sint Maarten (Dutch part) This report provides a series of summary charts, statistics and other details about the mobilization and use of open-access

This report provides a series of summary charts, statistics and other defails about the mobilization and use of open-access species data through the GBIF network, relating to users and participating institutions in Sint Maarten (Dutch part). These metrics show status at the time of report generation, unless otherwise noted. Taken together, the elements of this report can help guide and measure progress toward the information needs for biodiversity research, as well as for national commitments on biodiversity and sustainable development.

► Access and usage



Data availability in Sint Maarten (Dutch part)



Animalia
36,895
occurrences



Plantae 5,467 occurrences



Fungi
2
occurrences



Unknown
13
occurrences



Protozoa

0
occurrences



Bacteria
61
occurrences



Virus

0
occurrences



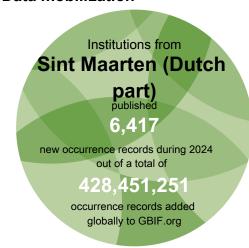
Chromista
155
occurrences

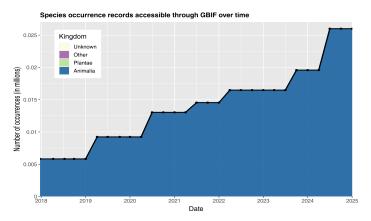


Archaea

0
occurrences

► Data mobilization



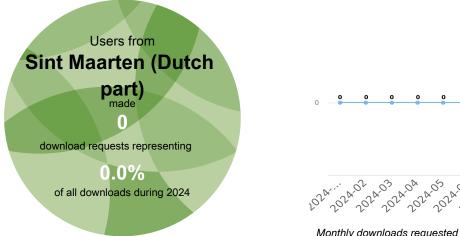


Number of records published by institutions in Sint Maarten (Dutch part), categorized by kingdom



Access and usage

Data downloads on GBIF.org from users in Sint Maarten (Dutch part)





Monthly downloads requested by users in Sint Maarten (Dutch part)



Data availability

Total data available for selected taxonomic groups in Sint Maarten (Dutch part)



Mammals
39
occurrences



Birds 33,648 occurrences



Bony fish
920
occurrences



Amphibians
41
occurrences



Insects
513
occurrences



Reptiles
452
occurrences



Molluscs 485 occurrences



Arachnids
105
occurrences



Flowering plants
4,740
occurrences



Ferns
38
occurrences



Gymnosperms

0
occurrences



Mosses
6
occurrences



Sac fungi

1
occurrences



Basidiomycota

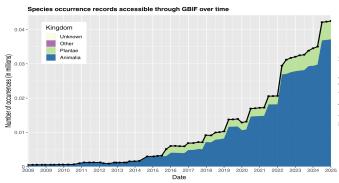
1
occurrences

Mammals = Class Mammalia Birds = Class Aves Bony fish = Superclass Osteichthyes p.p. Amphibians = Class Amphibia Insects = Class Insecta Reptiles = Class Testudines, Sphenodontia, Squamata & Crocodylia

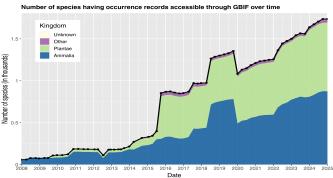
Molluscs = Phylum *Mollusca*

Arachnids = Class Arachnida Flowering plants = Phylum Magnoliophyta Gymnosperms = Superclass Gymnospermae Ferns = Phylum Pteridophyta Mosses = Phylum Bryophyta Sac fungi = Phylum Ascomycota Basidiomycota = Phylum Basidiomycota

Change over time in records about biodiversity in Sint Maarten (Dutch part)



Occurrence records available about species occurring in Sint Maarten (Dutch part)



Species for which at least one occurrence record is available in Sint Maarten (Dutch part)

WHY MIGHT THE AMOUNT OF MOBILIZED DATA DECREASE?

Datasets are sometimes removed by publishers, but more often decreases in the number of records are due to the removal of duplicate records and datasets.

SPECIES COUNTS represent the number of binomial scientific names for which GBIF has received data records, organized as far as possible using synonyms recorded in key databases like the Catalogue of Life



Newest publishers from Sint Maarten (Dutch part)

No data available

Occurrence records downloaded from GBIF.org, published by institutions in Sint Maarten (Dutch part)





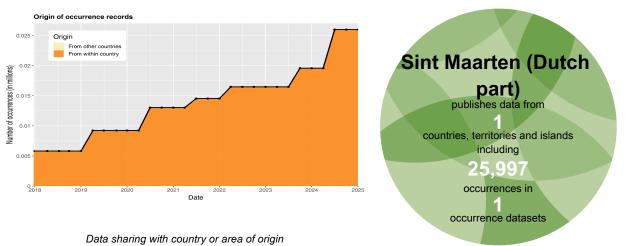
See all publishers from this country or area gbif.org/publisher/search?country=SX

Number of occurrence records downloaded via GBIF.org published by institutions in Sint Maarten (Dutch part)



Data mobilization

Data sharing with country or area of origin by national institutions in Sint Maarten (Dutch part)



The chart above shows the number of records shared over time by publishers within Sint Maarten (Dutch part), with separate colours for records about species occurring within undefined and those occurring elsewhere.

Top data contributors about biodiversity in Sint Maarten (Dutch part)

Rank	Country or area	No. of occurrences
1	Sint Maarten (Dutch part)	25,997
2	Netherlands	10,641
3	United States of America	5,024
4	France	379
5	Venezuela	225
6	International organization or unknown country	109
7	United Kingdom	101
8	Canada	46
9	Germany	37
10	Mexico	10

Table 1. Ranking of countries or areas contributing data about Sint Maarten (Dutch part)

Top datasets contributing data about Sint Maarten (Dutch part)

EOD – eBird Observation Dataset. 25,997 occurrences in Sint Maarten (Dutch part). (Last updated 27 Sep 2024)

Observation.org, Nature data from around the World. 5,945 occurrences in Sint Maarten (Dutch part). (Last updated 3 Jan 2025)

iNaturalist Research-grade Observations. *2,812* occurrences in Sint Maarten (Dutch part). (Last updated 30 Dec 2024)

Naturalis Biodiversity Center (NL) - Botany. 2,747 occurrences in Sint Maarten (Dutch part). (Last updated 1 Nov 2024)

Flora of the Dutch Caribbean Islands. 1,822 occurrences in Sint Maarten (Dutch part). (Last updated 26 May 2022)