

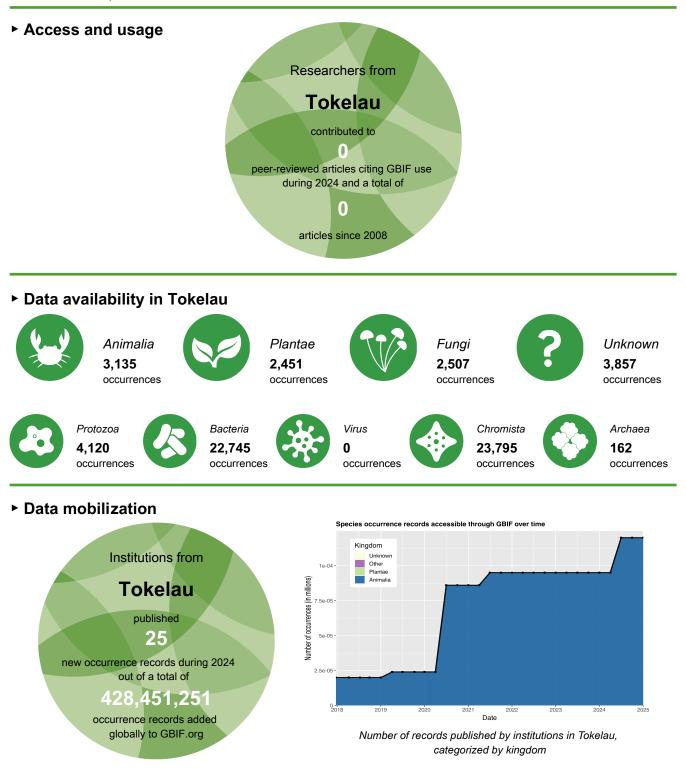




generated January 2025

Tokelau

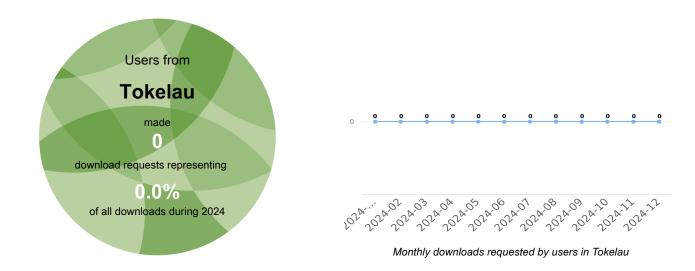
This report provides a series of summary charts, statistics and other details about the mobilization and use of open-access species data through the GBIF network, relating to users and participating institutions in Tokelau. These metrics show status at the time of report generation, unless otherwise noted. Taken together, the elements of this report can help guide and measure progress toward the information needs for biodiversity research, as well as for national commitments on biodiversity and sustainable development.





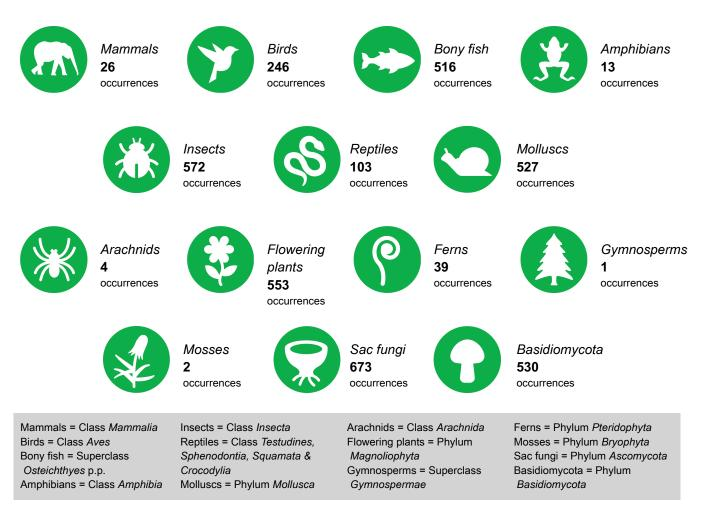
Access and usage

Data downloads on GBIF.org from users in Tokelau

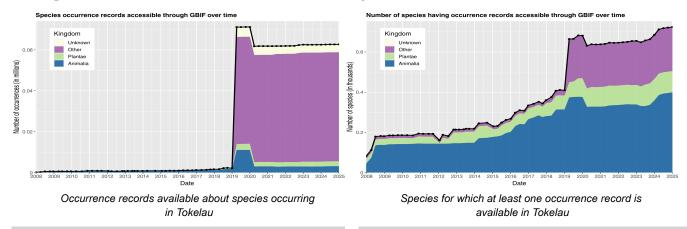




Total data available for selected taxonomic groups in Tokelau

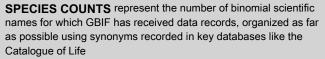


Change over time in records about biodiversity in Tokelau



WHY MIGHT THE AMOUNT OF MOBILIZED DATA DECREASE?

Datasets are sometimes removed by publishers, but more often decreases in the number of records are due to the removal of duplicate records and datasets.





Newest publishers from Tokelau

No data available

Occurrence records downloaded from GBIF.org, published by institutions in Tokelau





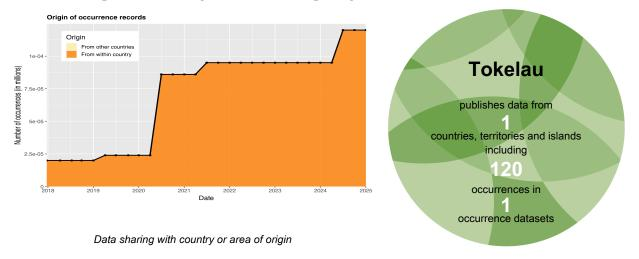
Number of occurrence records downloaded via GBIF.org published by institutions in Tokelau

See all publishers from this country or area gbif.org/publisher/search?country=TK



Data mobilization

Data sharing with country or area of origin by national institutions in Tokelau



The chart above shows the number of records shared over time by publishers within Tokelau, with separate colours for records about species occurring within undefined and those occurring elsewhere.

Top data contributors about biodiversity in Tokelau

| Rank | Country or area | No. of occurrences |
|------|---|--------------------|
| 1 | United Kingdom | 59,311 |
| 2 | United States of America | 2,143 |
| 3 | New Zealand | 807 |
| 4 | International organization or unknown country | 202 |
| 5 | Tokelau | 120 |
| 6 | Denmark | 77 |
| 7 | France | 54 |
| 8 | Australia | 24 |
| 9 | Austria | 11 |
| 10 | Belgium | 11 |

Top datasets contributing data about Tokelau

Marine metagenomes Metagenome. *55,400 occurrences in Tokelau.* (Last updated 15 Sep 2022)

Prokaryotic community response to microalgal lysates. *3,343 occurrences in Tokelau.* (Last updated 13 Mar 2019)

NMNH Extant Specimen Records (USNM, US). 997 occurrences in Tokelau. (Last updated 2 Jan 2025)

NOAA Deep-Sea Coral Research and Technology Program. 839 occurrences in Tokelau. (Last updated 18 Nov 2024)

Ants on Nukunonu atoll in 2011. 504 occurrences in *Tokelau.* (Last updated 19 Apr 2018)

Table 1. Ranking of countries or areas contributing dataabout Tokelau

See all contributing countries and areas or datasets: gbif.org/country/TK/about